

BASE RESOURCES LTD

Right sector. Right project. Right time.

Investor Presentation July 2011

Statements

Restriction on Distribution

Not for distribution directly or indirectly, to US persons or in or into the United States, Canada, Japan or South Africa

Not an Offer for Sale in the United States

These written materials are not an offer of securities for sale in the United States. Securities may not be offered or sold in the United States absent registration under, or an exemption from. The US Securities Act of 1933 (Securities Act). Base Resources Ltd has not registered and does not intend to register any of the Rights or the New Shares under the Securities Act. Neither the Rights nor the New Shares will be offered or sold to the public in the United States.

Forward Looking Statements

Certain statements made during or in connection with this presentation contain or comprise forward looking statements regarding the capital cost, production and financial performance of the Kwale Project. Although Base believes the expectations reflected in such forward-looking statements are reasonable, no assurance can be given that such expectations will prove to be correct. Accordingly, results could differ materially from those set out in the forward-looking statements as a result of, among other factors, changes in economic and market conditions, success of business and operating initiatives, changes in the regulatory environment and other government actions, fluctuations in product prices and exchange rates and business and operational risk management. Base undertakes no obligation to update publicly or release any revisions to these forward-looking statements to reflect events or circumstances after today's date or to reflect the occurrence of unanticipated events.

Competent Persons Statement

Information in this announcement that relates to Mineral Resources at the Kwale Project is based on information compiled by BSE's Manager – Geology, Scott Curruthers, who is a member of The Australasian Institute of Mining and Metallurgy. Mr Carruthers has sufficient experience which is relevant to the style of mineralisation and type of deposit under consideration and to the activity which he is undertaking to qualify as a Competent Person as defined in the 2004 Edition of the 'Australasian Code for Reporting of Exploration Results, Mineral Resources and Ore Reserves'. Mr Carruthers consents to the inclusion in this announcement of the information based on his work in the form and context in which it appears..

Information in this presentation that relates to mineral resources at the Kilfi and Mambrui Projects is based on information compiled by Snowden Mining Industry Consultants in 2005 and reviewed by Mr Terry Parker. Mr Parker is a Fellow of the Australian Institute of Mining and Metallurgy (AusIMM) and is currently employed by Snowden.

Mr Parker has sufficient experience which is relevant to the style of mineralisation and type of deposit under consideration and to the activity which he is undertaking to qualify as a Competent Person as defined in the 2004 Edition of the 'Australasian Code for Reporting of Exploration Results, Mineral Resources and Ore Reserves'. Mr Parker consents to the inclusion in this presentation of the information based on his work in the form and context in which it appears on the basis that no additional information has been obtained since the 2005 information.

Base Resources Limited

A snapshot.

- Based in Perth, Australia.
- ASX listed with code **BSE**.
- 100% owner of the advanced Kwale mineral sands project in Kenya.
- A quality share register.

		18/07/11	EMR (25) 💻	BSE Daily 💳
Substantial Shareholders	Interest	0.7		man
Passport Capital	10.8%	0.5	m	
Platypus Asset Management	8.9%	0.4	- satte	
Contango Asset Management	5.3%	0.2	And and	
Acorn Capital	5.2%	0.1 🔍		
Total interest of Substantial Shareholders	30.2%	Rú	ug Sep Oct Nov Dec 11 Feb Mar	Apr Mày Jún Júl
		15 vg		
Total interest of top 10 shareholders	approx 55%	10		
		5 Ξ	and and have a state of	the state of the s

- Strong market liquidity.
- Market capitalisation of approximately \$100 million at \$0.59 per share.
- Increasing broker coverage and valuations:
 - Goldman Sachs (Buy \$0.80), RBC (Buy \$0.90), Baillieu (Buy \$0.98), Euroz (Buy \$1.30)

The Kwale Opportunity



A "globally significant" advanced project well positioned to capitalise on a forecast sustained opportunity in the mineral sands market.

Right sector.

- "Late cycle" minerals with demand driven by urbanisation and wealth.
- A forecast emergence of supply shortfall by 2013.
- Creating upward pressure on prices to motivate sufficient supply.

Right project.

- Large scale, robust and highly competitive with a quality product suite.
- Well supported by existing infrastructure.
- A motivated Government of Kenya that is prepared to play its role.

Right time.

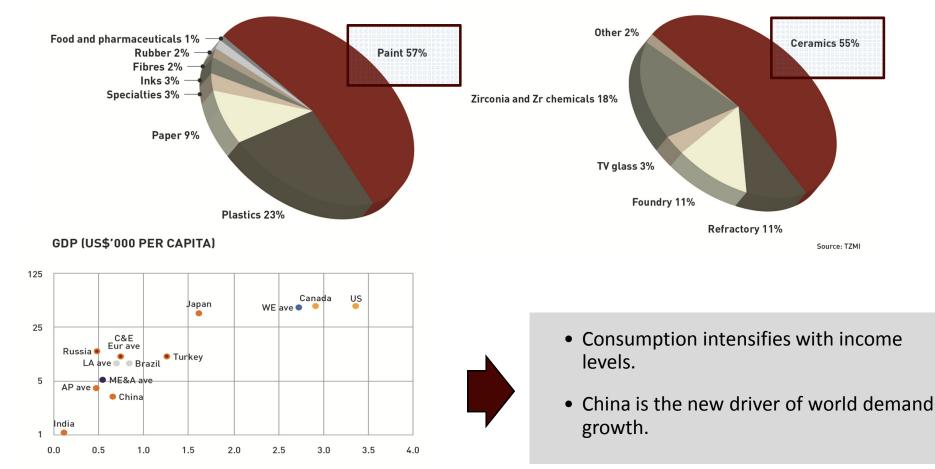
- 15 years and US\$65+ million invested fully permitted, studied and can be in production in 2013.
- TiO₂ and zircon industries undergoing a paradigm shift right along the value chain.
- Increasing equity markets recognition of the sector's significant potential.

Mineral Sands.....



Ilmenite, rutile and zircon are essentially "lifestyle products" by virtue of their dominant end-uses.

ZIRCON CONSUMPTION 2009



TiO, PIGMENT CONSUMPTION 2009

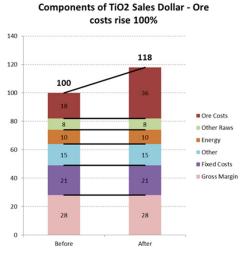
ANNUAL TIO_{2} PIGMENT CONSUMPTION (KG PER CAPITA)

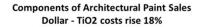
Market and downstream themes.

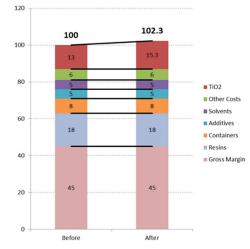


Impending shortfall is not just increasing prices, it is changing the way material is contracted and is creating a more transparent logistics chain.

- Ore costs are a relatively small component of final end-use products:
 - 100% increase in TiO2 feedstock prices = <3% increase in paint price
- Imperatives for customers are now:
 - "Secure our supply"
 - "Ensure we don't pay any more than our competitors"; and
 - "Ensure sufficient warning of price increases so they can be passed on"
- Contract terms are shifting to more market based pricing:
 - Cap and collars are disappearing.
 - Index linked contracts and quarterly negotiations.
 - Support provided for new producers.
- Logistics chain is becoming less opaque as it evolves to facilitate the flow of price increases down the chain.
 - Key producers are managing the market.
 - TiO2 Pigment producers have already achieved significant price rises, ahead of ore price increases.
 - "We believe the inflationary environment across the TiO2 value chain can benefit all participants" – Goldman Sachs





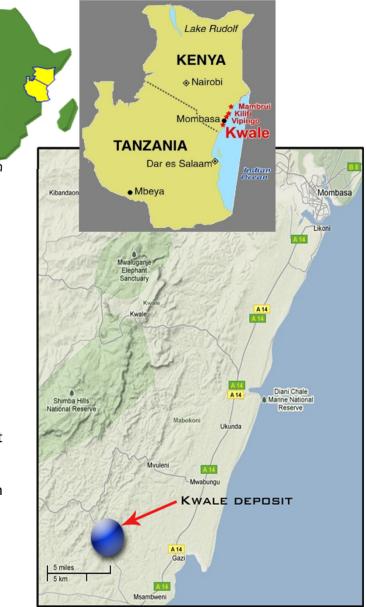


A project with history.....



Previous impediments to development have now been cleared.

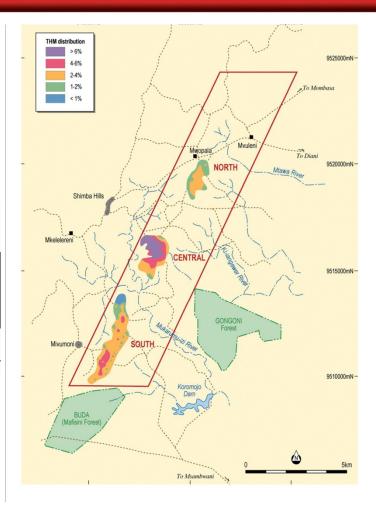
- **1995–7** Project areas identified and exploration licenses secured.
- **2000** First feasibility study completed.
- **2001** Court injunction granted to landowners halted all activities lifted in 2002.
- 2002–5 EIA approved and environmental license issued.
 Environmental management plan approved.
 Pilot plant constructed and design criteria confirmed for DFS.
 Special Mining Lease issued.
 Fiscal Investment Agreement with Government of Kenya signed.
- **2006** US\$50m in equity raised and US\$155m project debt facilities established, contractors appointed, construction commenced.
- **2007** Project halted pending resolution of resettlement and compensation disputes all land compensation matters settled and relocation completed.
- **2008-9** Jinchuan provisionally agreed to provide US\$200m for a 70% project interest. Terminated by Jinchuan in October 2009 for reasons undisclosed.
- 2010 In February, Base a HOA to acquire the Kwale Project and exploration projects further to the north. Government approval secured in April. Key licences and permits transferred. Acquisition completed 30 July.
- 2011 Enhanced Definitive Feasibility Study completed.



A quality resource base.

The "Kwale Project" is focused on the Central and South dunes only.

Kwale	Project.						
Dune	Classification	tonnes x 10 ⁶	THM (%)	llmenite (%)	Rutile (%)	Zircon (%)	tonnes HMC x 10 ⁶
Central	Measured	46.21	7.06	4.01	0.93	0.43	3.26
Central	Indicated	29.94	4.56	2.47	0.61	0.26	1.37
South	Measured	40.02	3.77	1.95	0.54	0.22	1.51
South	Indicated	29.85	3.36	1.36	0.39	0.17	1.00
North	Indicated	116.0	2.1	1.0	0.2	0.1	2.44
All	Total	255.0	3.48	1.73	0.41	0.21	8.87



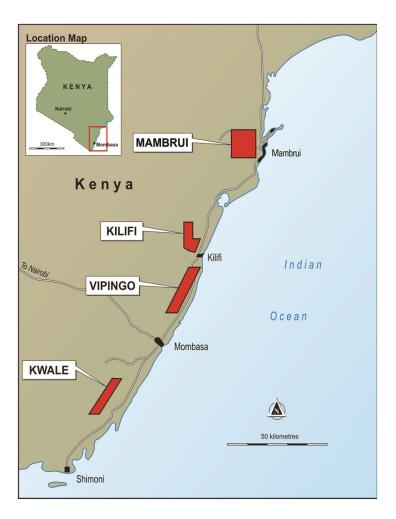
A quality resource base.

The Kwale Project is focused on the Central and South dunes only. Vast additional resources provide a range expansion options.

Kwale	e Project.						
Dune	Classification	tonnes x 10 ⁶	THM (%)	llmenite (%)	Rutile (%)	Zircon (%)	tonnes HMC x 10 ⁶
Central	Measured	46.21	7.06	4.01	0.93	0.43	3.26
Central	Indicated	29.94	4.56	2.47	0.61	0.26	1.37
South	Measured	40.02	3.77	1.95	0.54	0.22	1.51
South	Indicated	29.85	3.36	1.36	0.39	0.17	1.00
North*	Indicated	116.0	2.1	1.0	0.2	0.1	2.44
All	Total	255.0	3.48	1.73	0.41	0.21	8.87

Extension Projects.

		tonnes	тнм	tonnes HMC
Dune	Classification	x 10 ⁶	(%)	x 10 ⁶
Kilifi	Indicated	809.7	3.20	25.9
Kilifi	Inferred	148.4	3.40	5.0
Mambrui	Indicated	301.4	5.10	15.4
Mambrui	Inferred	129.3	4.80	6.2
All	Total	1,338.8	3.80	52.5



The right project.



Kwale is large scale, technically relatively straightforward and supported by well developed physical and social infrastructure.



A project of scale.



The EDFS capital cost estimate reflects a range of improvement opportunities identified in the Process design Review.

Area	Preproduction (US\$M)
Mining	8.3
Process Plant	64.6
Tailings Storage Facility	17.2
Onsite Infrastructure	20.1
Off Site Infrastructure	16.4
Marine Loading Facilities	17.8
Temporary Construction Facilities	12.7
EPCM and Fee	37.2
Process Plant and Infrastructure	194.2
Mobile Equipment/Spares/First Fills	18.0
Owners Costs	24.1
Ancillary Costs	42.1
Capital Cost Estimate	236.3
Project Contingency	20.0
	256.3

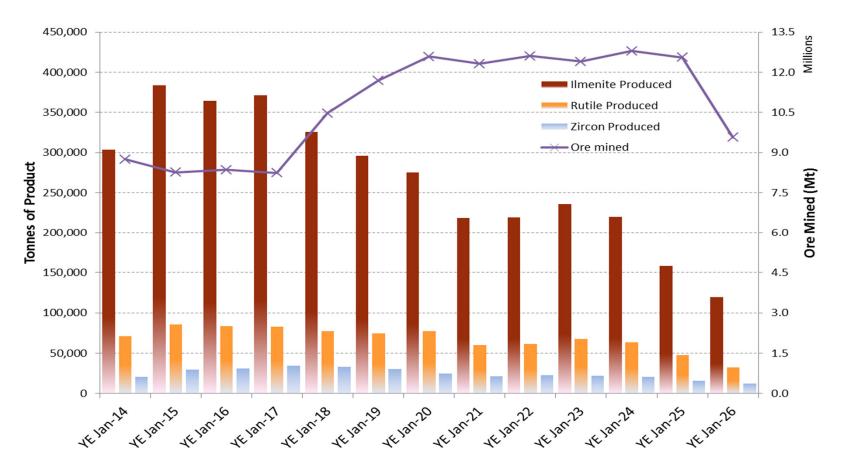
- Key changes include:
 - Mining method
 - Flowsheet simplification
 - Improved tailings management strategy
 - Grid power
 - Port enhancements
- Total includes both an 8.7% estimating contingency and a US\$20 million project contingency.



Production profile.



A "globally significant" producer, with a front ended production profile over a 13-year mine life.



A quality product suite.



Two pilot plant operations and extensive test work give good definition to products.

Ilmenite

- Suitable for sulphate route TiO₂ pigment manufacture as well as both chloride and sulphate slag production.
- Relatively low grade at 48.5%.
- Impurity profile is favourable particularly radionuclide and chromium.


Rutile

- Meets the specification for "premium" grade, with exception of slightly higher Fe₂O_{3.}
- Impurity profile is generally favourable, particularly radionuclide .

Zircon

- Premium quality and suitable for ceramic applications.
- Radionuclide levels are amongst the lowest in the industry.

Key contract negotiations are well advanced with terms agreed.



Product price assumptions.



TZMI's long-term real price forecasts as published in May 2011 have been adopted for the base case EDFS financial evaluation.



Key EDFS financial statistics.



With the latest price outlook, the project is extremely robust, producing a LOM cash surplus approaching US\$1 billion.

	Unit	Total
NPV (at a discount rate of 10%)	US\$ M	395
NPV (at a discount rate of 15%)	US\$ M	261
IRR	%	41.8
Capital Payback Period	Months	23
Initial Capex	US\$ M	256.3
LOM Operating Costs	US\$/t ore	4.67
LOM Cash Margin	US\$/t ore	10.10
LOM Free Cash Flow (post-tax)	US\$ M	930

All Project statistics and cash flows:

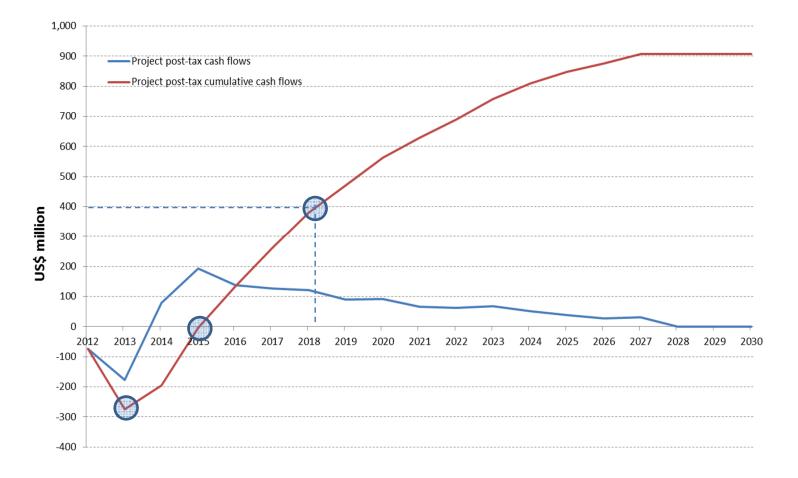
- Are post-tax and in 2011 real terms
- Exclude financing
- Exclude corporate overheads
- Assume that the US\$20m project contingency is spent



An enviable cash flow profile...



.....with US\$400 million coming in the first 5 years of operations. This will provide the capital base to capitalise on a pipeline of opportunities.



But what about Kenya?

While "still Africa", Kenya is on the right path for an influx of investment.

- New constitution has been an inflection point.
- Political stability improved heading towards 2012 elections.
- Corruption is still an issue but now being tackled with some resolve.
- Government actively encouraging development:
 - Vision 2030 as a blueprint
 - Investment agreements
 - Backed by action.
- Seeking to develop a mining industry with Australia as the model:
 - Kwale recognised as a project of national significance.
 - Sees the opportunity to establish a model for effective mining investment in Kenya.

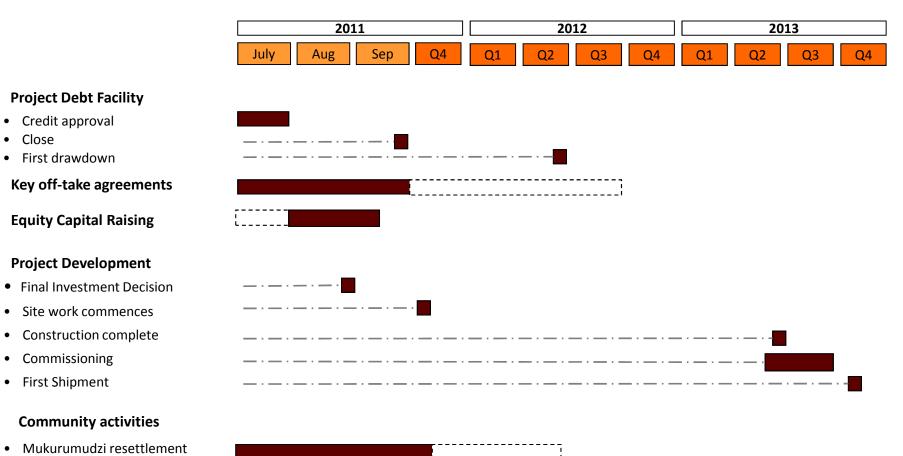




Timetable to production.



Base is working towards the rapid development of the Kwale Project with a plan for first production in mid-2013.



Credit approval

• First drawdown

 Commissioning • First Shipment

Close

٠

(2)

(4)

Development Finance.



use only of defsonal

US\$310 million is required to develop Kwale. Credit approval in place for US\$170 million debt facilities. Net equity required is US\$140 million.

Development Funding Summary	US\$m
Total capital cost including US\$20m contingency	256.3
Working capital and debt facility costs through to positive cash flow	53.7
Total project funding	310.0
Debt facilities (credit approved)	170.0
Equity component	140.0
Total project funding	310.0

Debt facilities:

- Debt syndicate comprises: WestLB, Nedbank, Standard Bank, Caterpillar Finance, DEG, Proparco and FMO.
- Credit commitments in place for US\$170 million.
- Financiers are committed subject to finalisation of loan documentation.
- CPs to draw down are all manageable.
- Comprises US\$80 million for a 6 year term, US\$70 million for an 8 year term and a US\$20 million cost overrun facility to fund the project contingency.
- Including PRI the debt cost is approximately LIBOR + 6% pa.
- Upfront fees for the banking syndicate are 2.5% of the principal.

Equity Capital Raising.



Equity issue for up to A\$170 million being undertaken via a 1:3 renounceable rights issue and a share placement - both at \$55 cents.

	Shares (m)	A\$m
Existing shares	165.3	N/A
Rights issue * (1 for 3 to existing shareholders)	55.1	30.3
Share placement (in 2 Tranches)		
Tranche 1 – unconditional (15% capacity)	24.8	13.7
Tranche 2 – subject to shareholder approval (31 Aug)	229.2	126.0
Post equity issues/total (rights issue fully subscribed)	474.1	170.0

* The rights issue is being underwritten so that a minimum of 22.7 million new shares will be issued to raise A\$12.5 million. The underwriting of the rights issue being conditional upon shareholders approving the second tranche share placement.

In the event the rights issue subscriptions are restricted to the underwritten shortfall Base will raise A\$152 million through the shares issues and have 441.4 million share on issue.

Application of Funds.



With the share issues completed, Base will be fully funded to develop Kwale and have to progress Mambrui and Kilifi and other opportunities.

Application of equity raised	A\$m
US\$140 million contribution to Kwale Project development (at assumed exchange rate of US\$1.06 = A\$1.00)	132.1
Corporate costs of the company until positive cash flows are available from the Kwale Project	10.3
Funds for advancing Mambrui and Kilifi plus general corporate purposes	19.8 *
Variable costs of the share issues	7.8
Total equity sought	170.0

* Would reduce to a minimum of A\$2.2 million in the event that shares issued under the rights issue are limited to the underwritten shortfall of \$12.5 million.

www.baseresources.com.au



